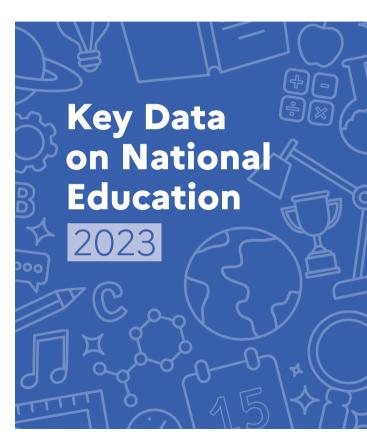




Liberté Égalité Fraternité



Source and field (unless otherwise stated): DEPP-MENJ, Public and government-dependent private schools, France. In this publication, values are rounded.

Ministry of national education and youth (MENJ)

Directorate of Evaluation, Forecasting and Performance Monitoring 61-65 rue Dutot 75732 Paris Cedex 15

Publishing director

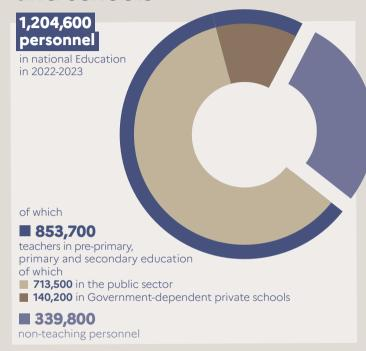
Magda Tomasini

Editor in chief Viviane Demay

Publishing Bernard Javet

Graphic design and production Anthony Fruchart

Personnel and schools



58,910 primary and secondary schools

(Ministry of national education)







Cost of education

168.8 billion euros are devoted

to domestic education expenditure in 2021, that is

minimum. 6.8% of France GDP

By whom?

Central government (all the ministries) 57.1%

Local government

Enterpris<u>es</u>

Housewolds

Other administrations and CAF 3.1%

What for?

Wages, salaries and the employer's social contribution 73.0%

Other operating costs

Investment 81%

Extra-curricular 1.7%

For whom?

Pre-primary and primary education 29.4%



Secondary education

38.2%



Higher education

Continuous **Professional** training 9.1%

€7.440

annual expenditure per pupil in pre-primary and primary education





€10,380

annual expenditure per pupil in secondary education or appentrice





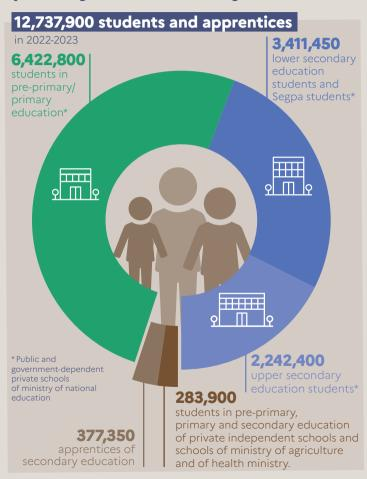


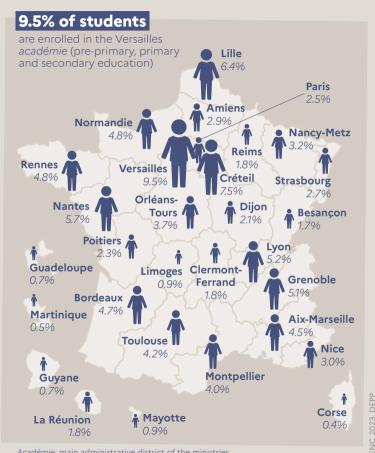


€8,860

per student or apprentice in pre-primary / primary education and secondary education

Students and apprentices in primary and secondary education





Académie: main administrative district of the ministries in charge of the education system.

Pre-primary and primary education

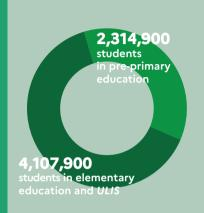
Start of the school year 2022



6,422,800 students

in pre-primary and primary education of which 5.564.100 students

in other words 86.6% of students in the public sector





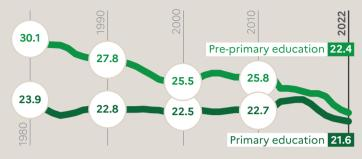
of which 222,500 pre-primary and primary education students



370,500 primary education teachers

of which 326,500 public teachers

Evolution in average class size



From 2013, public and government-dependent private schools.

1,1 million pre-primary and primary education **students** in schools of the priority areas (REP and REP+)



in other words 1 out of 5 student in the public school system in 6,607 schools

1 teacher in primary education for 18.4 students

in France in 2019-2020





















Source: RERS 2023, DEPP, OECD, Education at a glance, 2022.

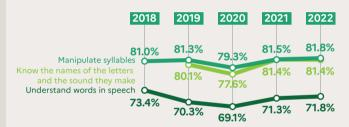
This indicator is different from the average class size.

National benchmarks a tool for knowledge of student learning

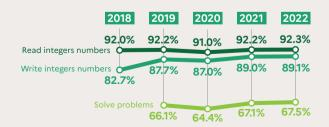
Part of the students presenting a satisfactory mastery learning

Above threshold 2


In French, at the beginning of first grade



In mathematics, at the beginning of first grade



Assessments throughout of the school career of students



In French, at the beginning of second grade



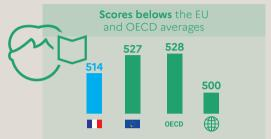
In mathematics, at the beginning of second grade



The international assessments

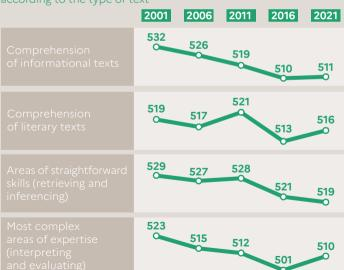
PIRLS 2021

Progress in International Reading Literacy Study



Evolution of the average score for France

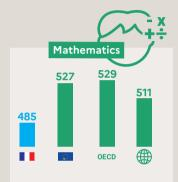
according to the type of text



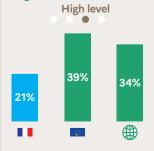
TIMSS 2019

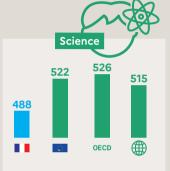
Trends in International Mathematics and Science Study

France's performance lags behind from EU and OECD averages



In France in mathematics, only 21% of the fourth grade students (CITE 1) reach a high level





In France in science, only 22% of the fourth grade students (CITE 1) reach a high level



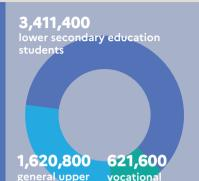
Secondary education

Start of the school year 2022



5.653.800 students in secondary education of which 4.465.700 students enrolled in the public sector

> in other words 79% of students in the public sector



secondary

upper secondary

students



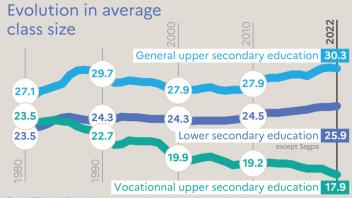
of which 213,550 secondary students

with disabilities in mainstream education



483,200 secondary education teachers

of which 387,000 public teachers



572,500 lower secondary education students

in schools of priority areas (REP and REP+)



in other words 1 out of 5 lower secondary student in the public school system



in 1.092 lower secondary schools

1 teacher in secondary education for 13.1 students

in France in 2019-2020















This indicator is different from the average class size.

Portugal Belgium Source: RERS 2023, DEPP, OECD, Education at a glance 2022.

The baccalauréat

(upper secondary school leaving certificate)



In 2023, the baccalauréat success rate is

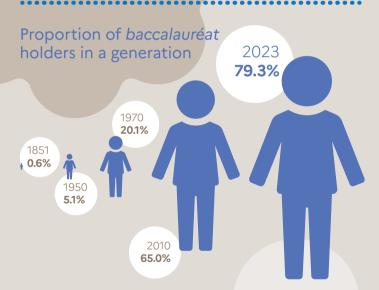
90.9%

2023 provisionnal data

General baccalauréat 95.7%

Technological baccalauréat 89.8%

Vocational baccalauréat 82.7%



At the 2023 session,

79.3% of youth in a generation obtained the *baccalauréat*

General baccalauréat 43.6%

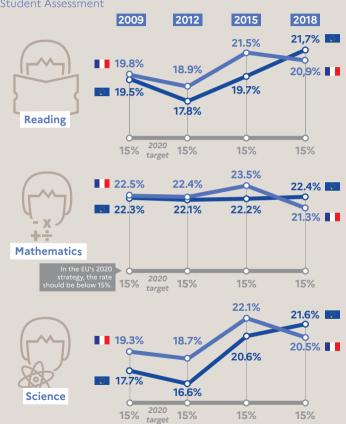
Technological baccalauréat 15.7%

Vocational baccalauréat 20.0%

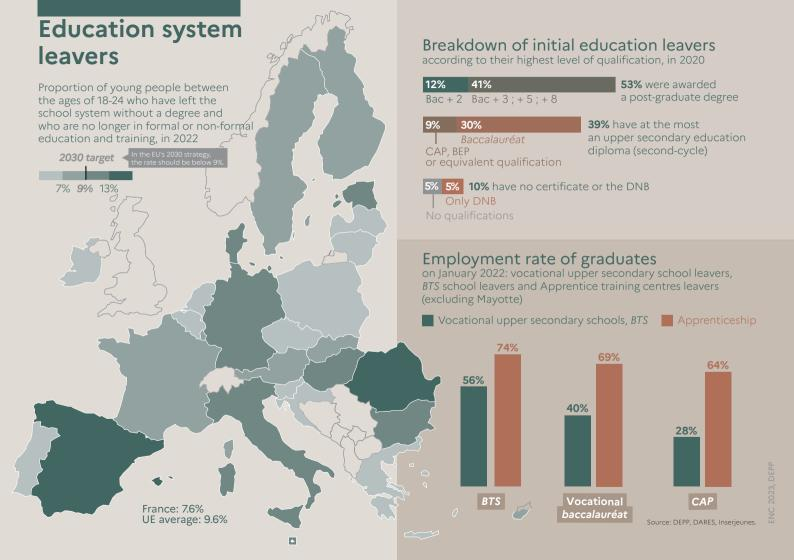
International student assessments

PISA 2018

Programme for International Student Assessment **Insufficient proficiency** in reading, mathematics and science



Field: France.



Glossary

BEP Vocational qualification

BTS Diploma of advanced technician

CAF Family Allowance Fund

CAP Certificate of vocational ability

DARES Directorate of Animation Research, Studies and Statistics **DEPP** Evaluation, Forward Planning and Performance Directorate

DNB Certificate of lower secondary education

DUT Diploma in technological studies

EREA Regional adapted teaching institutions

GDP Gross domestic productGT General and technological

MENJ Ministry of national Education and Youth

MESR Ministry of higher Education, Research and Innovation
OECD Organisation for Economic Cooperation and Development

PIRLS Progress in International Reading Literacy Study
PISA Programme for International Student Assessment

REP Educational Priority Networks

REP+ Educational Priority Reinforced Networks

Segpa General and Vocational Adapted Learning Section
TIMSS Trends in International Mathematics and Science Study

UE European Union

ULIS Local Units for Educational Inclusion

DEPP'publications









Stay informed on education.gouv.fr/etudes-et-statistiques

FOLLOW US

online

education.gouv.fr education.gouv.fr/etudes-et-statistiques

